Data up to January 2023



UK food UK non-alcoholic drink Input prices: domestic food Input prices: imported food Output prices: food for domestic market Crude oil, brent (\$/bbl) Natural gas (\$/mmbtu)	Index Index Index Index Index	125.9 127.5 C producer prices (PF 146.9 161.9 133.1 y prices and transpor 83 20 146	▲ 0.6%	▲ 17.0% ▲ 14.8% ▲ 18.0% ▲ 25.8% ▲ 17.1% ▼ - 2.9% ▼ - 28.6%
UK non-alcoholic drink Input prices: domestic food Input prices: imported food Output prices: food for domestic market Crude oil, brent (\$/bbl) Natural gas (\$/mmbtu)	Index Index Index Index Price Price	127.5 C producer prices (PF 146.9 161.9 133.1 y prices and transpor	▲ 0.8% PI)	▲ 14.8% ▲ 18.0% ▲ 25.8% ▲ 17.1%
Input prices: domestic food Input prices: imported food Output prices: food for domestic market Crude oil, brent (\$/bbl) Natural gas (\$/mmbtu)	Index Index Index Energ Price Price	C producer prices (PF 146.9 161.9 133.1 y prices and transpor 83 20	• 0.6%	▲ 18.0% ▲ 25.8% ▲ 17.1% ▼ - 2.9%
Input prices: imported food Output prices: food for domestic market Crude oil, brent (\$/bbl) Natural gas (\$/mmbtu)	Index Index Index Energ Price Price	146.9 161.9 133.1 y prices and transpor 83 20	▲ 0.6%	▲ 25.8% ▲ 17.1% ▼ - 2.9%
Input prices: imported food Output prices: food for domestic market Crude oil, brent (\$/bbl) Natural gas (\$/mmbtu)	Index Index Energy Price Price Price	161.9 133.1 y prices and transpor 83 20	▲ 0.7% ▲ 1.1% rtation ▲ 2.7% ▼ - 44.0%	▲ 25.8% ▲ 17.1% ▼ - 2.9%
Output prices: food for domestic market Crude oil, brent (\$/bbl) Natural gas (\$/mmbtu)	Energy Price Price Price	133.1 y prices and transpor 83 20	▲ 1.1% rtation ▲ 2.7% ▼ - 44.0%	▲ 17.1% ▼ - 2.9%
Crude oil, brent (\$/bbl) Natural gas (\$/mmbtu)	Energy Price Price	y prices and transpor 83 20	tation ▲ 2.7% ▼ - 44.0%	▼ - 2.9%
Crude oil, brent (\$/bbl) Natural gas (\$/mmbtu)	Price Price	83 20	▲ 2.7% ▼ - 44.0%	
Natural gas (\$/mmbtu)	Price Price	20	▼ - 44.0%	
	Price			▼ - 28.6%
UK natural gas (£/thm)		146		
	Index		▼ - 21.8%	▼ - 28.3%
Shipping container rates		2199.5	▼ - 3.1%	▼ - 77.0%
UK haulage	Index	118.7	▼ - 9.0%	1.6%
<u>Fertiliser</u>	Index	301.9	▼ - 2.1%	▲ 43.0%
		Packaging		
Paper and paperboard	Index	143.4	▲ 0.3%	▲ 13.5%
Wooden containers	Index	157.3	▼ - 0.1%	▲ 5.7%
Aluminium (\$/mt)	Price	2,502	▲ 4.2%	▼ - 16.8%
	Ag	ricultural raw materia	als	
Sunflower oil (\$/mt)	Price	1,218	▼ - 1.3%	▼ - 13.7%
Rapeseed oil (\$/mt)	Price	1,224	▼ - 2.9%	▼ - 34.4%
Palm oil (\$/mt)	Price	942	▲ 0.2%	▼ - 30.0%
Wheat, US HRW (\$/mt) *	Price	380	▼ - 1.5%	▲ 1.6%
Maize (\$/mt)	Price	303	▲ 0.2%	▲ 9.5%
Rice (\$/mt)	Price	517	▲ 10.7%	▲ 21.1%
Feed wheat (UK)	Index	234.7	▲ 0.5%	▲ 34.5%
Sugar (\$/kg)	Price	0.42	▼ - 0.3%	▲ 3.6%
Cheese (£/tonne)	Price	4,200	▼ - 5.2%	▲ 11.7%
Butter (£/tonne)	Price	4,120	▼ - 10.8%	▼ - 15.2%
Skimmed milk powder (£/tonne)	Price	2,270	▼ - 6.6%	▼ - 22.0%
Eggs (UK)	Index	106.8	— 0.0%	▲ 9.2%
Beef (UK)	Index	132.5	▲ 2.2%	▲ 5.9%
Chicken (UK)	Index	119.8	▲ 10.1%	4.6%
Pork (UK)	Index	152.2	— 0.0%	▲ 38.5%
Potatoes (UK) *	Index	115.1	▲ 2.2%	A 20.3%
Fish (UK)	Index	135.4	▲ 3.3%	14.6%

^{*} Wheat, US SRW price is tracked on the same chart.

Food and Drink Federation | 6th Floor | 10 Bloomsbury Way | London WC1A 2SL | Tel: +44 (0)20 7836 2460 | | www.fdf.org.uk

Registered office as above. Registered in London with limited liability. Certificate of Incorporation no. 210572. VAT number: 761253541. The Food and Drink Federation seeks to ensure that information and guidance it provides are correct but accepts no liability in respect thereof. Such information and guidance are not substitutes for specific legal or other professional advice.

^{*} Consumer prices for potatoes are being tracked. Producer prices for potatoes haven't been updated since June 2021.

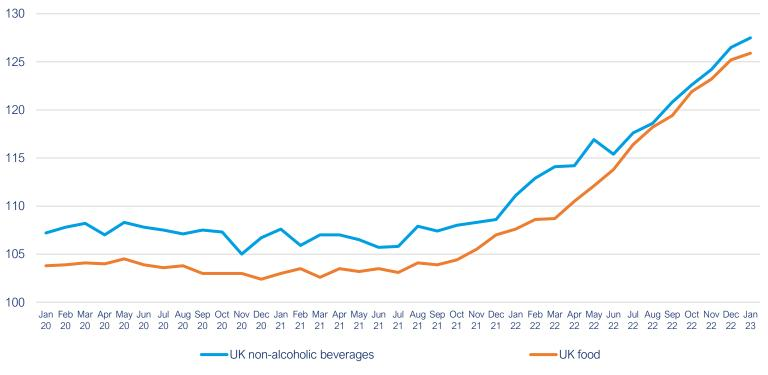
Data up to January 2023



UK food and non-alcoholic drink inflation (CPIH)

Back to Title Page

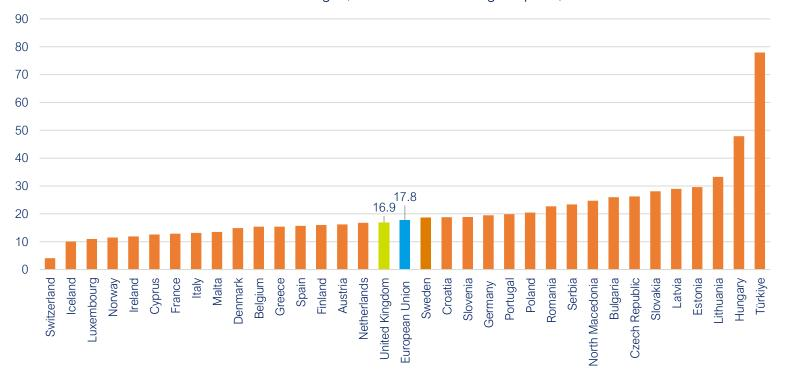




Source: Office for National Statistics

Food and drink inflation comparison with Europe

Food and non alcoholic beverages, annual rate of change in price, December 2022



Source: Eurostat

Data up to January 2023



UK producer prices (PPI)

Back to Title Page

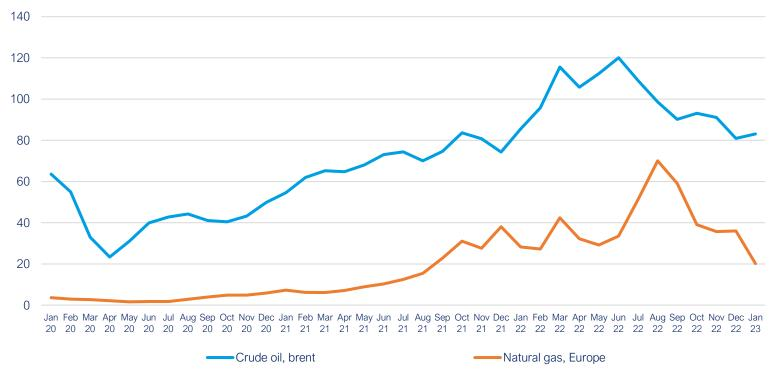




Source: Office for National Statistics

Energy prices and transportation

Crude oil (\$/bbl) and natural gas (\$/mmbtu)

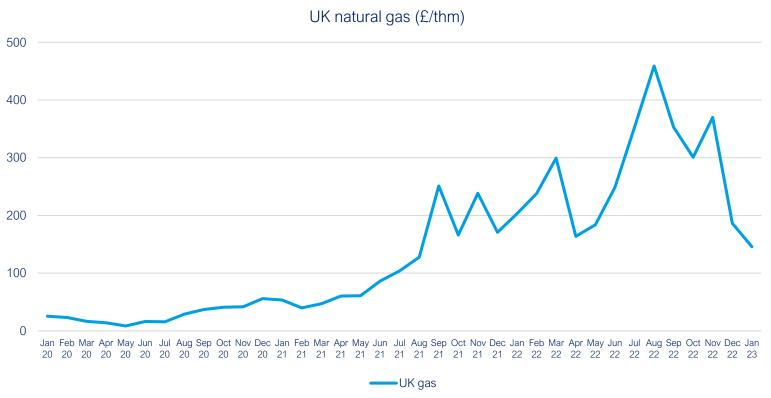


Source: World Bank Commodity Price Data

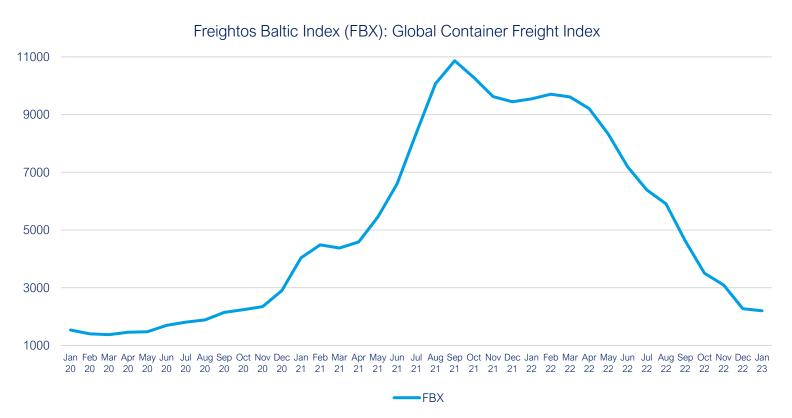
Data up to January 2023



Back to Title Page



Source: Trading Economics



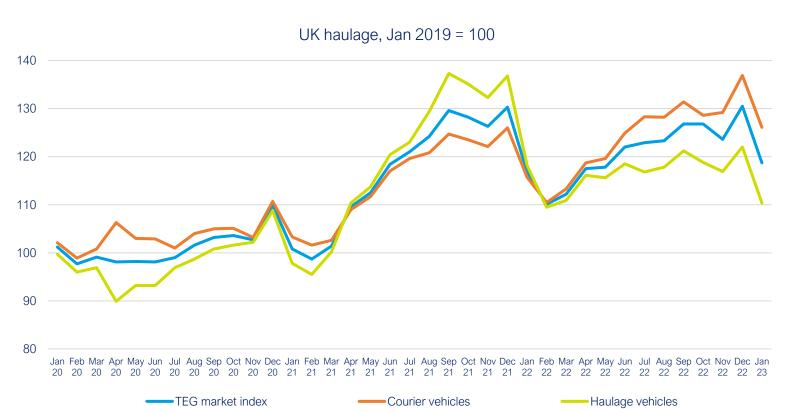
Source: Freightos, Global Container Index

Note: Each monthly index value is an average of the weekly index values of that month

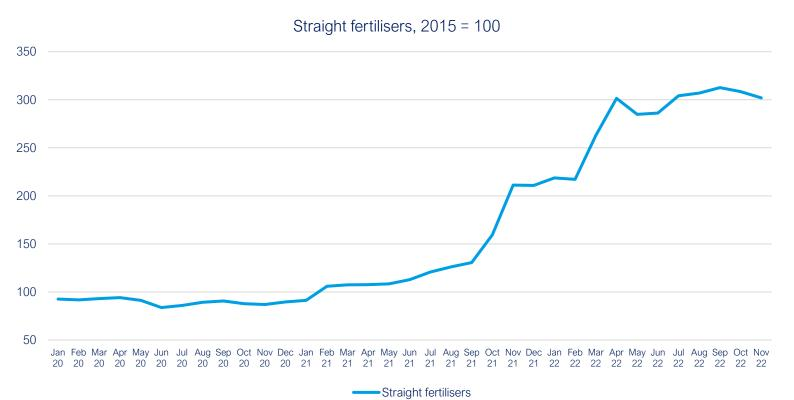
Data up to January 2023



Back to Title Page



Source: Transport Exchange Group



Source: Department for Environment, Food & Rural Affairs

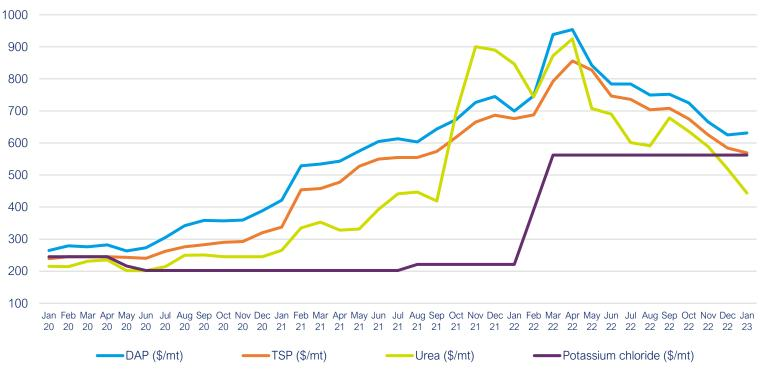
Note: This data is only available to November 2022

Data up to January 2023



Back to Title Page

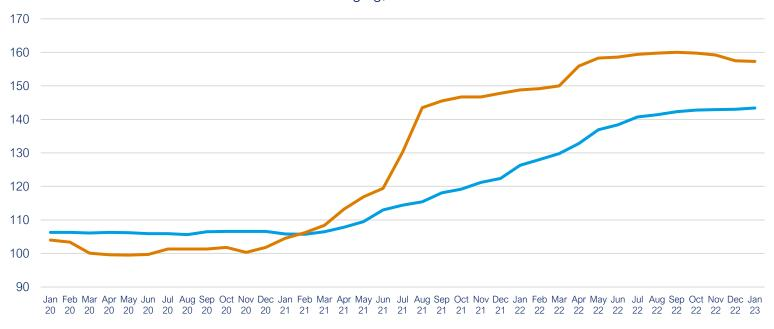




Source: World Bank Commodity Price Data

Packaging

Packaging, 2015 = 100



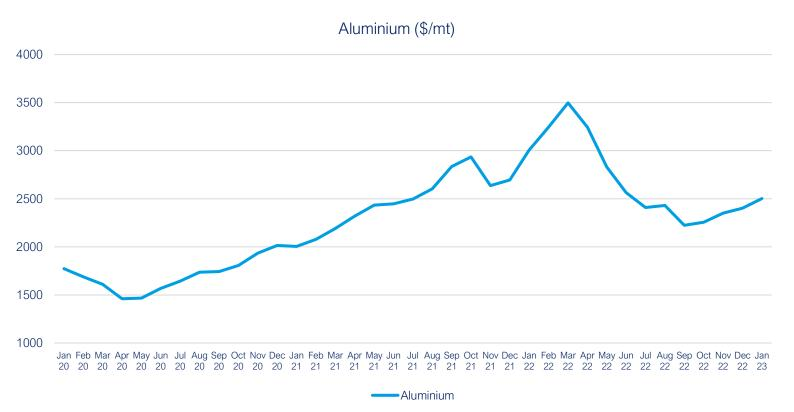
Corrugated paper and paperboard and containers of paper and paperboard for domestic market
 Wooden containers for domestic market

Source: Office for National Statistics

Data up to January 2023



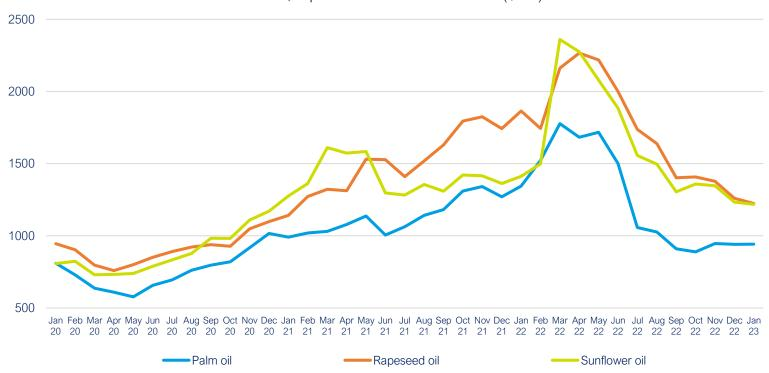
Back to Title Page



Source: World Bank Commodity Price Data

Agricultural raw materials

Palm oil, rapeseed oil and sunflower oil (\$/mt)

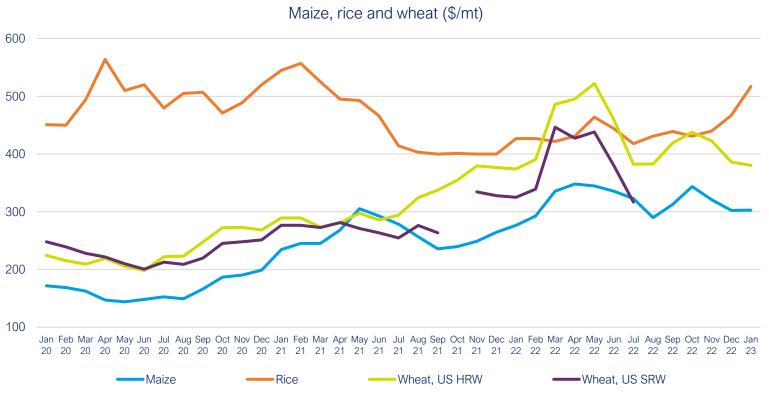


Source: World Bank Commodity Price Data

Data up to January 2023

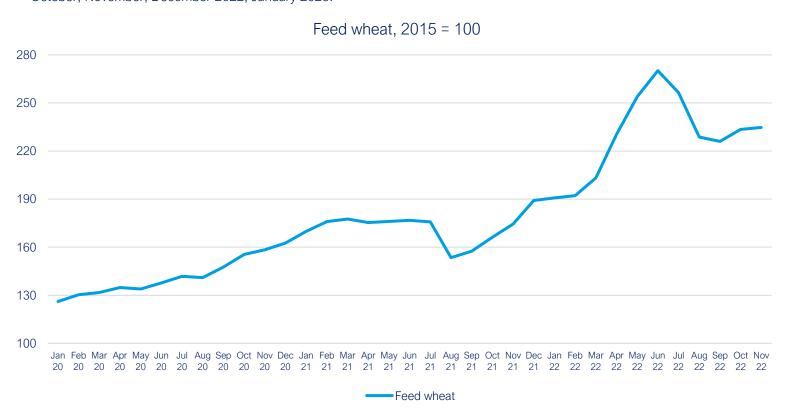


Back to Title Page



Source: World Bank Commodity Price Data

Note: Gaps in the Wheat, US SRW line are as a result of missing data for October 2021 and August, September, October, November, December 2022, January 2023.



Source: Department for Environment, Food & Rural Affairs

Note: This data is only available to November 2022

Food and Drink Federation | 6th Floor | 10 Bloomsbury Way | London WC1A 2SL | Tel: +44 (0)20 7836 2460 | | www.fdf.org.uk Registered office as above. Registered in London with limited liability. Certificate of Incorporation no. 210572. VAT number: 761253541. The Food and Drink Federation seeks to ensure that information and guidance it provides are correct but accepts no liability in respect thereof. Such information and guidance are not substitutes for specific legal or other professional advice.

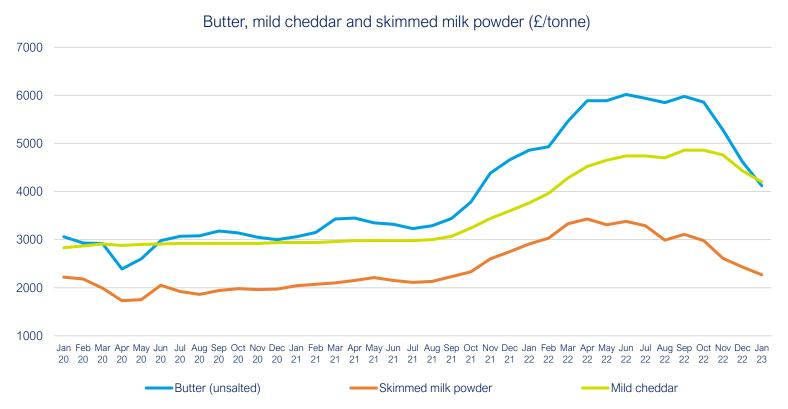
Data up to January 2023



Back to Title Page



Source: World Bank Commodity Price Data

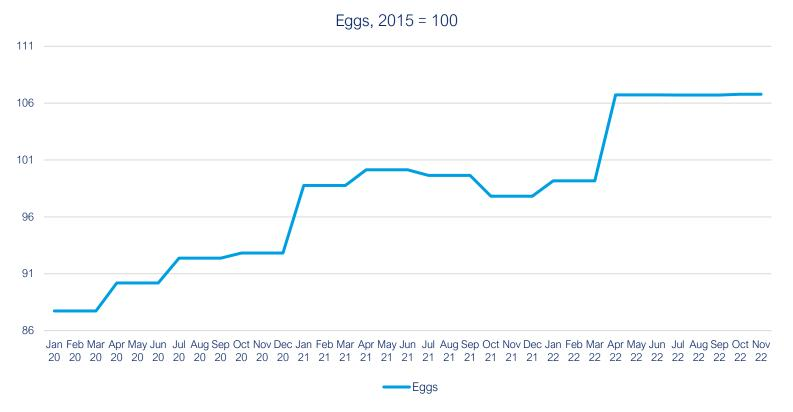


Source: Agriculture and Horticulture Development Board (AHDB)

Data up to January 2023

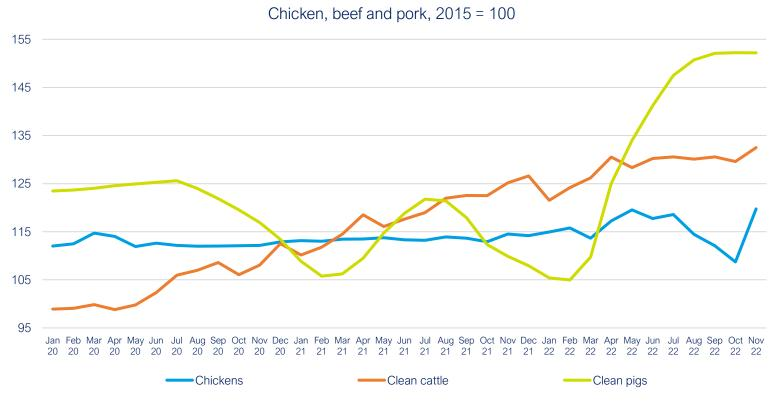


Back to Title Page



Source: Department for Environment, Food & Rural Affairs

Note: This data is only available to November 2022



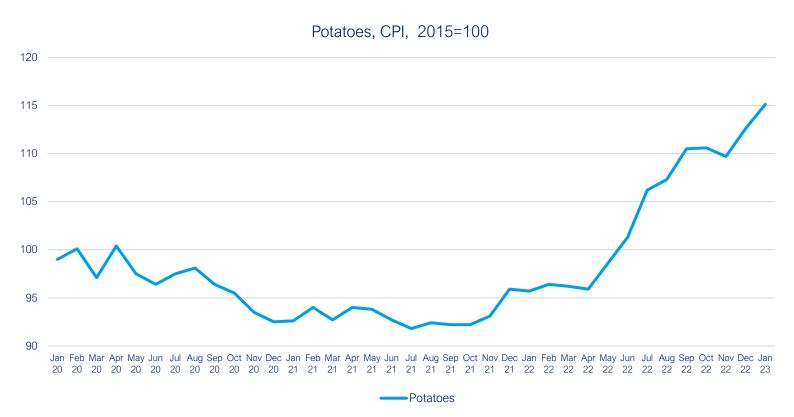
Source: Department for Environment, Food & Rural Affairs

Note: This data is only available to November 2022

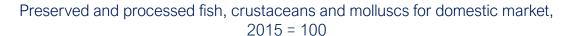
Data up to January 2023

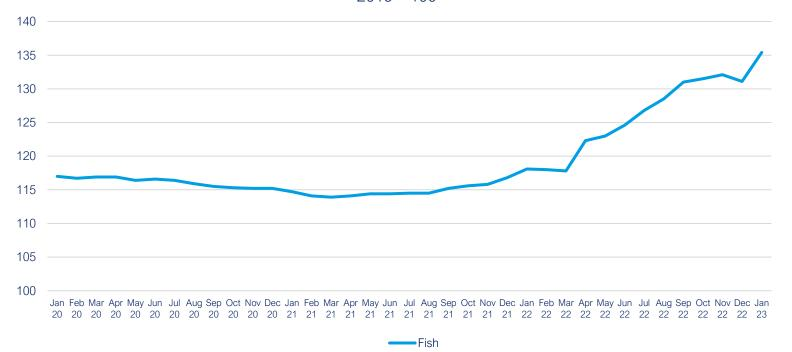


Back to Title Page



Source: Office for National Statistics





Source: Office for National Statistics

Sources

Agriculture and Horticulture Development Board (AHDB), UK Wholesale Prices

Department for Environment, Food & Rural Affairs, Agricultural Price Indices

Eurostat, HICP - monthly data (annual rate of change)

Freightos, Global Container Freight Index (FBX)

Office for National Statistics, Consumer Price Inflation & Producer Price Inflation

The World Bank, Commodity Markets, Monthly Prices

Trading Economics, Commodity Prices

Transport Exchange Group, Road Transport Price Index

About the FDF

The FDF is a powerful voice for the UK's vibrant, resilient and diverse food and drink manufacturing industry. For over 100 years, we have successfully contributed to policy making and legislative development, championing our members' views – large and small – on the critical issues of the day.

We bring together business, government and stakeholders to ensure our manufacturers have the right conditions to grow, invest and employ, while continuing to produce high quality, nutritious and affordable food and drink. With more than 1,000 members – from the most recognisable global brands to the most innovative start-ups – we represent the largest manufacturing sector in the country.

Food and Drink Federation 10 Bloomsbury Way London WC1A 2SL

Tel: 020 7836 2460

Email: generalenquiries@fdf.org.uk

Web: fdf.org.uk

Twitter: @Foodanddrinkfed

